

# **Technology Integration.**

No other conference table equals the e-table in user accessibility and power/ data capacity.


— The elegant utility bay doors spring open at the touch of a button for easy access to technology and power. Once you are plugged in, the doors close to hide cords, wires, power adapters, and excess clutter from the tabletop.

------- This tabletop access complements E-Table's high capacity vertical and horizontal wire management system.

With support for up to seven utility bays, E-Table's design works with virtually all types of network, telephone and audio-visual components. The large base and wireway cavities are roomy enough for even the thickest VGA cables and bulky transformers.

 With a multi-circuit electrical system available in a variety of wiring options, e-table provides power for even the most demanding users.







### **Product Features**

- Veneer base (A)
- Laminate base (B)
- Aluminum base (C)
- Drum base (D)
- Utility bay opened (E)
- Utility bay closed (F)
- Raceway (G)

## Details

#### Dimensions

### Tables with Aluminum Bases

- 1. Round: 48", 54" and 60" Dia
- **2. Faceted:** 36", 42" and 48" W; 96", 72" and 84"L
- **3. Racetrack:** 36", 42" and 48"W; L 96", 72" and 84"L
- 4. Rectangular: 36", 42" and 48"W; 96", 72" and 84"L 5. Soft Radius: 36", 42" and 48"W; 96", 72" and 84"L

Tables with Laminate and Veneer Bases 6. Racetrack: 48", 54" and 60"W; 96", 10', 12', 14', 16', 18', 20', 22' and 24'L

**7.** Faceted: 48", 54" and 60"W; 96", 10', 12', 14', 16', 18', 20', 22' and 24'L

8. Rectangular: 48", 54" and 60"W; 96", 10', 12', 14', 16', 18', 20', 22' and 24'L

9. Soft Radius: 48", 54" and 60"W; 96", 10', 12', 14', 16', 18', 20', 22' and 24'L

10. Trapezoid: 36" and 48"W; 96", 10', 12' and 14'L

### **Product Features**





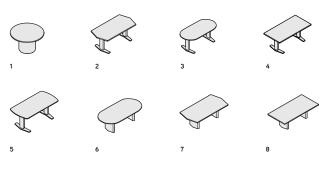














10



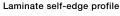
### Surface Materials

**Top:** All standard Coalesse veneers and stain to match available in high and low sheen. Steelcase stains also available. Flat cut and quarter cut veneers offered in cherry, maple and walnut. Rift cut veneer offered in oak. Wedge lay-up available on round tables only. All standard Coalesse laminates, customer's own laminate and Steelcase laminates available.

#### Base:

Laminate - black only Veneer - Coalesse veneers and stain to match in high and low sheen. Steelcase stains also available.Flat cut an quarter cut veneers offered in cherry, maple and walnut. Rift cut veneer offered in oak. Aluminum - standard Coalesse paint finishes.

#### Edge:

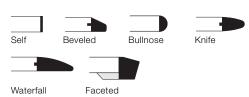




Vinyl edge profiles



### Wood edge profiles



Item #15-0000154 3/15 @2015 Steelcase. All specifications subject to change without notice. Printed in the USA Trademarks used herein are the property of Steelcase Inc. or of their respective owners.